

# ADJUSTABLE FOUNDATIONS



# BedTech BT-6500 POWER FOUNDATION

Twin XL [BT6500-TXL]
Cal King Split [BT6500-CKS]
Queen [BT6500-Q]
1 Piece King [BT6500-K]
1 Piece Cal. King [BT6500-CK]



### **FEATURES**

- Head and foot position adjustment
- Pillow Tilt Feature w/ Seperate Motor
- Lumbar support
- One touch return to flat button
- 3 Preset positions: TV / Zero gravity / Anti-snore
- 2 Programable memory positions
- 2 USB charging ports built under bed
- Partner Head control
- Platform Frame Ready
- Center Folding Design

- 3 Levels intensity head and foot massage with 5 modes vibration
- Under bed LED lighting
- Tested with 850LBS weight @ 15,000 cycles
- With emergency battery box to power supply
- With 12" adjustable legs (8"+4")
- Bluetooth connection for use with Android or Iphone
- Control app avaiable at Google Play and App Store
- UPS shippable
- 2/15/20 Warranty



# BedTech BT-3000 POWER FOUNDATION

Twin XL [BT3000-TXL]
Split Queen [BT3000-QS]
Cal King Split [BT3000-CKS]
Full [BT3000-F]
Queen [BT3000-Q]
1 Piece King [BT3000-K]
1 Piece Cal. King [BT3000-CK]



### **FEATURES**

- Head and foot position adjustment
- One touch return to flat button
- 3 Preset positions: TV / Zero gravity / Lounge
- 2 Programable memory positions
- 2 USB charging ports built under bed
- Under bed LED lighting
- Platform bed ready

- 3 Levels intensity head & foot massage with 5 modes vibration
- Flash Light Built in Hand Control
- 850 lbs Weight Capacity
- With emergency battery box to power supply
- With 12" adjustable legs (8"+4")
- Bluetooth connection
- 2/15/20 Year Warranty



Wireless Adjustable Bed with Massage



### BedTech BT-2500 POWER FOUNDATION

Twin [BT2500-TW]
Twin XL [BT2500-TXL]
Split Queen [BT2500-QS]
Cal King Split [BT2500 CKS]
Full [BT2500-F]
Queen [BT2500-Q]
1 Piece King [BT2500-K]
1 Piece Cal. King [BT2500-CK]



### **FEATURES**

- Head and foot position adjustment
- One touch return to flat button
- 2 Programable memory positions
- Zero gravity position
- TV position
- Anti-snore feature
- Body massage

- Flash light built in hand control
- 850 lbs Weight Capacity
- With emergency battery box to power supply
- With 12" adjustable legs (8"+4")
- Platform bed ready
- 2/15/20 Year Warranty



### BedTech BT-2000 POWER FOUNDATION

Twin [BT2000-TW]
Twin XL [BT2000-TXL]
Split Queen [BT2000-QS]
Cal King Split [BT2000 CKS]
Full [BT2000-F]
Queen [BT2000-Q]
1 Piece King [BT2000-K]
1 Piece Cal. King [BT2000-CK]



### **FEATURES**

- Head and foot position adjustment
- One touch return to flat button
- 1 Programable memory position
- Flash light built in hand control
- 850 lbs Weight Capacity

- With emergency battery box to power supply
- With 12" adjustable legs (8"+4")
- Platform bed ready
- 2/15/20 Year Warranty



### BedTech X1 POWER FOUNDATION

Twin [X1 - T]
Twin XL [X1-TXL]
Cal King Split [X1-CKS]
Full [X1-F]
Queen [X1-Q]
1 Piece King [X1-K]
1 Piece Cal. King [X1-CK]

### **FEATURES**

- Head position adjustment
- Handheld wall plugin cord remote
- Upholstered
- Plywood deck
- Center Folding Design
- Easy assembly no tools required
- UPS ready (Excluding King)
- 1-year parts only warranty



## BedTech X4 POWER FOUNDATION

Twin [BTX4-TW]
Twin XL [BTX4-TXL]
Cal King Split [BTX4-CKS]
Full [BTX4-FL]
Queen [BTX4-Q]
1 Piece King [BTX4-KG]
1 Piece Cal King [BTX4-CK]



- Head/foot 2 motor 6000N
- Wireless romote with flashlight
- Upholstered w/non-woven & woven fabric
- .5 cm polyester wadding on plywood deck
- Center folding design
- UPS ready
- 1-year parts only warranty





# BedTech HIGHRISE BED FRAME

Twin [PF33] Twin XL [PF33XL] Full [PF46] Queen [PF50] King [PF66] Cal King [PF60]



### **FEATURES**

- Heavy duty frame & box spring in one
- Creates under-bed storage
- Easy carry design
- Easy assembly—no tools or hardware required
- Folds for convenient storage and mobility
- Fits standard mattress sizes



# MATTRESS



## BedTech GEL-MAX 8"

Twin | 38" x 75" x 8" Twin XL | 38" x 80" x 8" Full | 53" x 75" x 8" Queen | 60" x 80" x 8" King | 76" x 80" x 8" Cal King | 72" x 84" x 8"



- 1.5" Ventilated Gel Charcoal Memory Foam
- 2" Graphite Gel
- 4.5" HR Base Foam
- 10 year non-prorated



- Hypoallegenic
- CertiPUR-US-Certified



## BedTech GEL-MAX 10"

Twin | 38" x 75" x 10" Twin XL | 38" x 80" x 10" Full | 53" x 75" x 10" Queen | 60" x 80" x 10" King | 76" x 80" x 10" Cal King | 72"x 84" x 10"

### **GEL-MAX FEATURES**

- 3" Ventilated Gel Charcoal Memory Foam
- 2" Graphite Gel
- 5" HR Base Foam
- 10 year non-prorated



- Hypoallegenic
- CertiPUR-US-Certified



## BedTech GEL-MAX 12"

Twin XL | 38" x 80" x 12" Full | 53"x 75" x 12" Queen | 60" x 80" x 12" King | 76"x 80" x 12" Cal King | 72" x 84" x 12"

### **GEL-MAX FEATURES**

- 3.5" Ventilated Gel Charcoal Memory Foam
- 2.5" Graphite Gel
- 6" HR Base Foam
- 10 year non-prorated



- Hypoallegenic
- CertiPUR-US-Certified



## BedTech GEL-MAX 14"

Twin XL | 38" x 80" x 12" Full | 53"x 75" x 12" Queen | 60" x 80" x 12" King | 76"x 80" x 12" Cal King | 72" x 84" x 12"



- 5" Ventilated Gel Charcoal Memory Foam
- 2.5" Graphite Gel
- 7" HR Base Foam
- 10 year non-prorated



- Hypoallegenic
- CertiPUR-US-Certified





### **DESCRIPTION**

Pur Gel cooling memory foam naturally contours to your body's pressure points giving you great support where you need it most! It also boasts ventilated mesh side panels for extra cool comfort and air flow!



## **FEATURES**

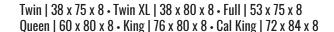
8"

Softness rating "FIRM"
2" Ventilated I-Gel Cooling Memory Foam
2" Pur Gel Cooling Foam
4" High Density Base Foam
400 GSM Zip Off Cover















### **DESCRIPTION**

Pur Gel cooling memory foam naturally contours to your body's pressure points giving you great support where you need it most! It also boasts ventilated mesh side panels for extra cool comfort and air flow!



## **FEATURES**

10"

Softness rating "MEDIUM" 2" Ventilated I-Gel Cooling Memory Foam 3" Pur Gel Cooling Foam 5" High Density Base Foam 400 GSM Zip Off Cover









Twin | 38 x 75 x 10 • Twin XL | 38 x 80 x 10 • Full | 53 x 75 x 10 Queen | 60 x 80 x 10 • King | 76 x 80 x 10 • Cal King | 72 x 84 x 10

bedtech.com



### **DESCRIPTION**

Pur Gel cooling memory foam naturally contours to your body's pressure points giving you great support where you need it most! It also boasts ventilated mesh side panels for extra cool comfort and air flow!



## **FEATURES**

12"

Softness rating "SOFT" 3" Ventilated I-Gel Cooling Memory Foam 2" Pur Gel Cooling Foam 7" High Density Base Foam 400 GSM Zip Off Cover











# BedTech COPPER LUX

Twin XL | 38" x 80" x 12" Full | 53"x 75" x 12" Queen | 60" x 80" x 12" King | 76"x 80" x 12" Cal King | 72" x 84" x 12"





- 3" Ventilated Copper Infused Memory Foam
- Marble Gel
- HR Base Foam
- CertiPurUS Certified (against harmful chemicals)
- 10 year limited warranty



*Introducing, the Copper Lux series from BedTech.* This mattress has phase change cooling fabric cover and is fast becoming a favorite of mattress stores because of its unbeatable value!



# BedTech COPPER LUX

Twin XL | 38" x 80" x 12" Full | 53"x 75" x 12" Queen | 60" x 80" x 12" King | 76"x 80" x 12" Cal King | 72" x 84" x 12"






- 3.5" Ventilated Copper Infused Memory Foam
- 2.5" Marble Gel
- 6" HR Base Foam
- CertiPurUS Certified (against harmful chemicals)
- 10 year limited warranty







# BedTech COPPER LUX

Twin XL | 38" x 80" x 12" Full | 53"x 75" x 12" Queen | 60" x 80" x 12" King | 76"x 80" x 12" Cal King | 72" x 84" x 12"






- 3.5" Ventilated Copper Infused Memory Foam
- 3.5" Marble Gel
- 7" HR Base Foam
- CertiPurUS Certified (against harmful chemicals)
- 10 year limited warranty







#### **BLU ICE**



The BLUE ICE™ pillow consists of a Luxury areated memory foam cloaked with INTELIPHASE™ phase change material for thermal cooling, and covered in our refereshing BLUE ICE™ silk! It's time to avoid pillow flipping and get a better night sleep!

#### **COPPER BLISS**




Our Copper Bliss Pillow is a foam, latex and gel hybrid, taking a more traditional approach towards luxury. We've combined the best aspects of all of our pillows, to eliminate waste and create an amazing sleeping experience for side sleepers, back sleepers, and stomach sleepers combined!

#### **COMFORT REST**



The Comfort Rest pillow is a hybrid and takes a one size fits all approach when it comes to sleeping. If you're trying to please a side sleeper, back, or stomach sleeper, look no further! This sleek pillow is not only comfy, lofty, and cool, but it's also blows the competition out of the water with its affordability

### **PEPPERMINT**



Essence Lavender, Peppermint, and Jasmine in a new line of essential oil pillows from BedTech! Infused with natural lavender essential oil, this pillow is designed with top of the line specs. Including, ventilated memory foam that provides cooling & softness, that's all wrapped up in a breathable mesh cover. This is relaxation at its finest

#### **LAVENDER**



### **JASMINE**







#### **FEATURES**

- COOL, BREATHABLE, COMFORTABLE POLYESTER SURFACE
- ULTRA-THIN "INVISIBLE" QUIET BARRIER
- UNIVERSAL FIT DEEP POCKETS ACCOMMODATES MATTRESS DEPTHS FROM 6" 18"
- ELIMINATES DUST MITES & ALLERGY-CAUSING BACTERIA
- 100% WATERPROOF REPELS ALL LIQUIDS INCLUDING BODILY FLUIDS & ACCIDENTAL SPILLS
- WILL NOT CHANGE THE COMFORT OF YOUR MATTRESS
- HYPOALLERGENIC MAINTAINS A HEALTHY SLEEPING ENVIRONMENT
- PHTHALATE FREE

Twin
Twin XL
Full
Queen
King
Cal King

#### **10-YEAR WARRANTY**





DEEP POCKETS FULL-LENGTH O



COOL, BREATHABLE, COMFORTABLE OPOLYESTER SURFACE - IDEAL FOR SENSITIVE SLEEPERS



0 100% WATERPROOF: REPELS LIQUIDS BODILY FLUIDS, PERSPIRATION, & ACCIDENTAL SPILLS







#### **FEATURES**

- COOL, BREATHABLE, COMFORTABLE TERRY LOOP CLOTH
- DURABLE, SOFT QUIET BARRIER
- UNIVERSAL FIT DEEP POCKETS ACCOMMODATES MATTRESS DEPTHS FROM 6" 18"
- ELIMINATES DUST MITES & ALLERGY-CAUSING BACTERIA
- 100% WATERPROOF REPELS ALL LIQUIDS INCLUDING BODILY FLUIDS & ACCIDENTAL SPILLS
- WILL NOT CHANGE THE COMFORT OF YOUR MATTRESS
- HYPOALLERGENIC MAINTAINS A HEALTHY SLEEPING ENVIRONMENT
- PHTHALATE FREE

Twin -

Twin XL -

Full -

Queen -

King -


Cal King -

#### **10-YEAR PLATINUM WARRANTY**





DEEP POCKETS FULL-LENGTH O-ELASTIC FOR A SECURE FIT



COOL, BREATHABLE, COMFORTABLE
COTTON TERRY LOOP SURFACE - IDEAL FOR
SENSITIVE SLEEPERS



O 100% WATERPROOF: REPELS LIQUIDS BODILY FLUIDS, PERSPIRATION, & ACCIDENTAL SPILLS







#### **FEATURES**

- BLUE ICE™ SILK FABRIC REGULATES BODY TEMPERATURE
- FITTED SHEET STYLE ACCOMMODATES MATTRESS DEPTHS FROM 6" 18"
- ELIMINATES DUST MITES & ALLERGY-CAUSING BACTERIA
- 100% WATERPROOF REPELS ALL LIQUIDS INCLUDING BODILY FLUIDS & ACCIDENTAL SPILLS
- WILL NOT CHANGE THE COMFORT OF YOUR MATTRESS
- HYPOALLERGENIC MAINTAINS A HEALTHY SLEEPING ENVIRONMENT
- PHTHALATE FREE

Twin -

Twin XL -

Full -

Queen -

King -

Cal King -

#### **10-YEAR WARRANTY**







SOFT & LUSTROUS FIBER REGULATES OBODY TEMPERATURE & IS



BODILY FLUIDS, PERSPIRATION, & ACCIDENTAL SPILLS

